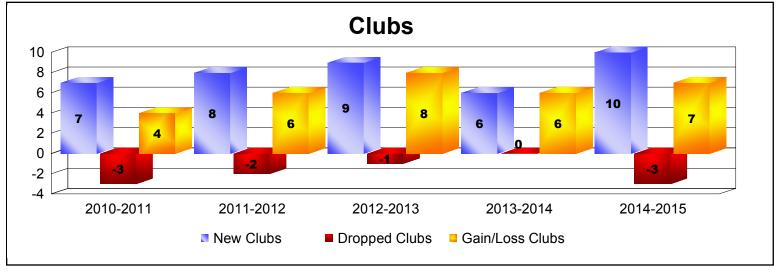
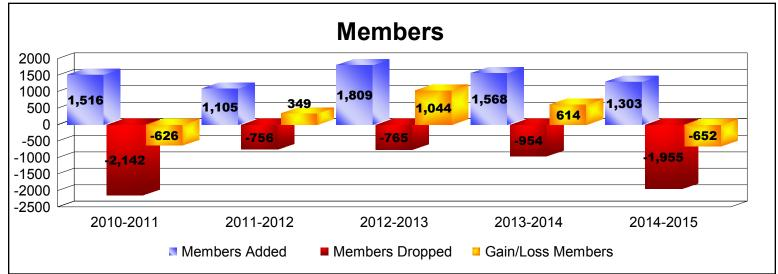
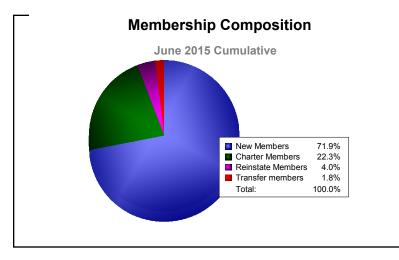
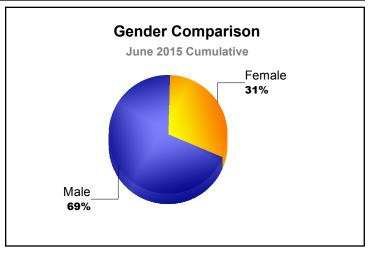
District 324A1 As of June 2015 Cumulative

Year	New Clubs	Dropped Clubs	Gain/ Loss Clubs	New Members	Charter Members	Reinstate Members	Transfer Members	Total Member Added	Total Members Dropped	Gain/ Loss Members
2010-2011	7	-3	4	1169	276	28	43	1516	-2142	-626
2011-2012	8	-2	6	822	229	34	20	1105	-756	349
2012-2013	9	-1	8	1485	251	67	6	1809	-765	1044
2013-2014	6	0	6	1362	165	18	23	1568	-954	614
2014-2015	10	-3	7	937	290	52	24	1303	-1955	-652
Average	8	-2	6	1155	242	40	23	1460	-1314	146









MBR0065 Page 1 of 1 7/23/2015 9:09:50AM